TP-LINK°

300Mbps Wireless N Gigabit Ceilling Mount Access Point EAP120

2 mg

Highlights

- Wireless N speed up to 300Mbps
- The EAP Controller Software enables administrators to manage hundreds of EAPs easily from any PC on the network
- Clustering function greatly simplified business wireless network management, to easy manage up to 24 EAP120
- Supports PoE (802.3af) for convenient installation
- Ceiling mounting design with chassis make it easy to deploy on a wall or ceiling
- Captive portal provides one convenient method of authentication for Wi-Fi guests
- Multi-SSID divides multiple wireless networks for different users
- Enterprise class Wi-Fi security help to decrease network security threats.
- Gigabit ethernet port enables bandwidth-intensive application or multimedia transferring

Specifications are subject to change without notice. TP-LINK is a registered trademark of TP-LINK Technologies Co., Ltd. Other brands and product names are trademarks or registered trademarks of their respective holders. No part of the specifications may be reproduced in any form or by any means or used to make any derivative such as translation, transformation, or adaptation without permission from TP-LINK Technologies Co., Ltd.

TP-LINK°

Standards

- IEEE 802.11b/g/n
- IEEE 802.3af

Functionality

- Multi-SSID
- Load Balance
- Wireless Schedule
- QoS (WMM)
- Automatic Channel Assignment
- Transmission Power Adjustment

Security

- Captive Portal Authentication
- Wireless MAC Address Filtering
- Isolation between Clients
- SSID to VLAN Mapping
- Rogue AP Detection
- 802.1X Support
- WEP, WPA/WPA2-PSK, WPA/WPA2-Enterprise Encryption

Hardware

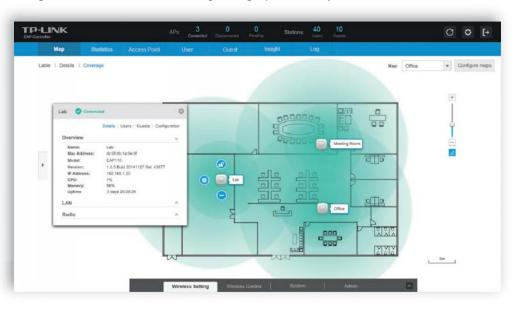
- 1 Gigabit Ethernet Port
- 1 Console Port
- 2*4dBi Internal Antennas
- Dimensions: 7.1*7.1*1.9 in. (180*180*47.5mm)



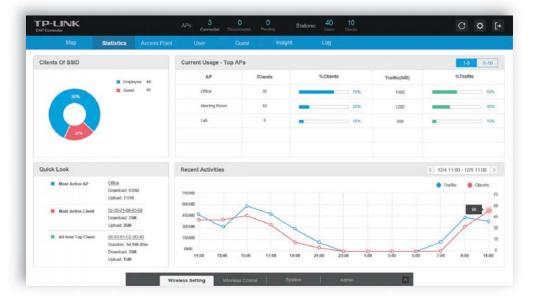
Details:http://www.tplink.com/en/ Support/ German/Austrian/Swiss users are not included

EAP Controller Software – simple and scalable business Wi-Fi management

The EAP Controller Software enables administrators to manage hundreds of EAPs easily from any PC on the network. Includes such administrative features as centralized configuration, real-time monitoring, and graphical analysis of network traffic.

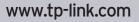


- Free controller software, no expensive hardware controller required
- Easy-to-use, no special training necessary
- Upload floor plans for a more intuitive Wi-Fi management
- Advanced security features including Captive Portal, Rogue AP Detection



Real-time monitoring of your wireless network

- Directly view traffic on any individual AP on the network
- Graphical activity of clients connected to the network
- Visual analytics of overall network usage and traffic distribution



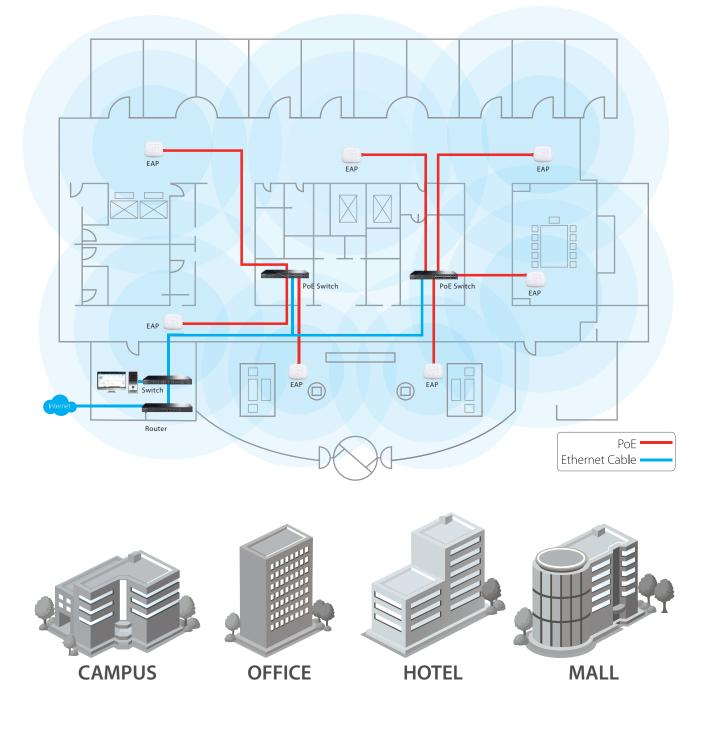
Specifications are subject to change without notice. TP-LINK is a registered trademark of TP-LINK Technologies Co., Ltd. Other brands and product names are trademarks or registered trademarks of their respective holders. No part of the specifications may be reproduced in any form or by any means or used to make any derivative such as translation, transformation, or adaptation without permission from TP-LINK Technologies Co., Ltd.

TP-LINK[®]

Typical Applications

EAP120 is specially designed for the high-density, intensive demanding businesses environment, include campus, hotels, malls and offices.

WLAN Solution for Hotel as an Example



www.tp-link.com

Specifications are subject to change without notice. TP-LINK is a registered trademark of TP-LINK Technologies Co., Ltd. Other brands and product names are trademarks or registered trademarks of their respective holders. No part of the specifications may be reproduced in any form or by any means or used to make any derivative such as translation, transformation, or adaptation without permission from TP-LINK Technologies Co., Ltd.

TP-LINK°

EAP120

Specifications

MODEL	EAP120	EAP220
Name	300Mbps Wireless N Gigabit Access Point	N600 Wireless Dual Band Gigabit Access Point
MAIN DESIGN		
LAN Interface	Gigabit Ethernet (RJ-45) Port *1	
Wireless Frequency	2.4GHz	2.4GHz & 5GHz
Wi-Fi Standards	IEEE 802.11b/g/n	IEEE 802.11a/b/g/n
Maximum Data Rate	Up to 300 Mbps	Up to 300+300 Mbps
Internal Antennas	2* 4dBi	4* 4dBi
Max Rf Transmit Power ¹	FCC: <26dBm; CE: <20dBm	FCC: <26dBm(2.4GHz), <20dBm(5GHz) CE: <20dBm
Power over Ethernet (PoE)	IEEE 802.3af	IEEE 802.3af
CENTRALIZED MANAGEM	ENT	
Cluster		•
Max APs in One Cluster	24	
EAP Controller Softaware		•
SECURITY		
Captive Portal Authentication		•
Wireless MAC Address Filtering		•
Wireless Isolation between Clients		•
SSID to VLAN Mapping		•
Rogue AP Detection		•
WEP Encryption	64/128/152-bit	
WPA/WPA2-Personal Encryption		•
WPA/WPA2-Enterprise Encryption		•
802.1X Support		•
WIRELESS FUNCTION		
Multiple SSIDs	8	16 (8 on each radio)
Enable/Disable Wireless Radio		•
Automatic Channel Assignment		•
Transmit Power Control	Adjust Transmit Power on dBm	
QoS(WMM)		•
Load Balance		•
Wireless Schedule		•
Wireless Statistics	Based on SSID/AP/Client	
SUPPORTED DATA RATES		
802.11n	6.5 Mbps to 300 Mbps (MCS0 - MCS15, HT 20/40)	
802.11g	6, 9, 12, 18, 24, 36, 48, 54 Mbps	
802.11b	1, 2, 5.5, 11 Mbps	
802.11a	6, 9, 12, 18, 24, 36, 48, 54 Mbps	

¹ Maximum transmit power is limited by local regulatory settings

TP-LINK[®]

MANAGEMENT			
LED ON/OFF Control		•	
Management MAC Access Control	4	•	
Web-based Management	HTTP/HTTPS		
Telnet	•		
CLI (Command Line Interface)	•		
SNMP	v1,v2c		
System Logging	Local/Remote Syslog		
Email Alerts		•	
PHYSICAL & ENVIRONMEN	T		
Power Supply	PoE or External 12VDC / 1A Power Supply	PoE or External 12VDC / 1.5A Power Supply	
Maximum Power Consumption	4.4 watts	9.6 watts	
Console Port	RJ45*1		
Physical Security Lock	Kensington Lock Slot		
Button	Reset Button, Power On/Off Button		
Watch Dog			
Dimensions (W * D * H)	7.1 x 7.1 x 1.9 in. (180*180*47.5mm)		
Mounting	Ceiling /Wall mounting (Kits included)		
OTHERS			
Certification	CE, FCC, RoHS		
Package Contents	300Mbps Wireless N Gigabit Ceiling Mount Access Point EAP120 Power Adapter Mounting Kits Resource CD Installation Guide	N600 Wireless Dual Band Gigabit Ceiling Mount Access Point EAP220 Power Adapter Mounting Kits Resource CD Installation Guide	
System Requirements	Microsoft Windows XP, Vista, Windows 7, Windows 8		
Environment	Operating Temperature: 0°C~40°C (32°F~104°F); Storage Temperature: -40°C~70°C (-40°F~158°F); Operating Humidity: 10%~90% non-condensing; Storage Humidity: 5%~90% non-condensing;		